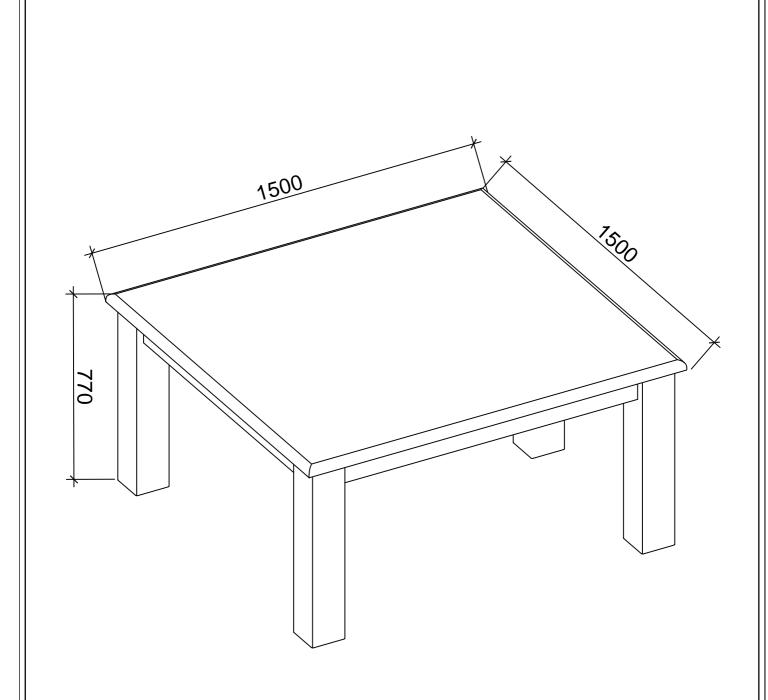


ASSEMBLY INSTRUCTION WILLOWBROOK 1500 SQUARE



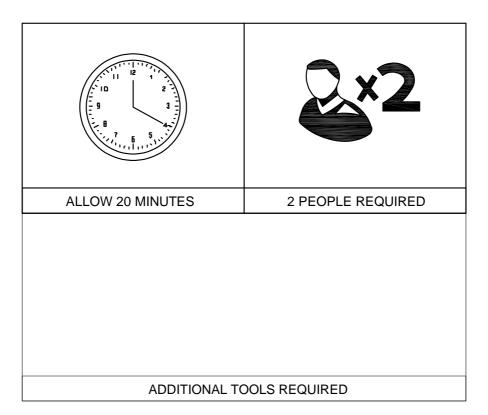
Imported by Amart Furniture Pty Ltd, Qld, Brisbane Australia. for any assistance to assembly or for missing parts please phone Amart Furniture, Customer Service Freecall 1800 351 084

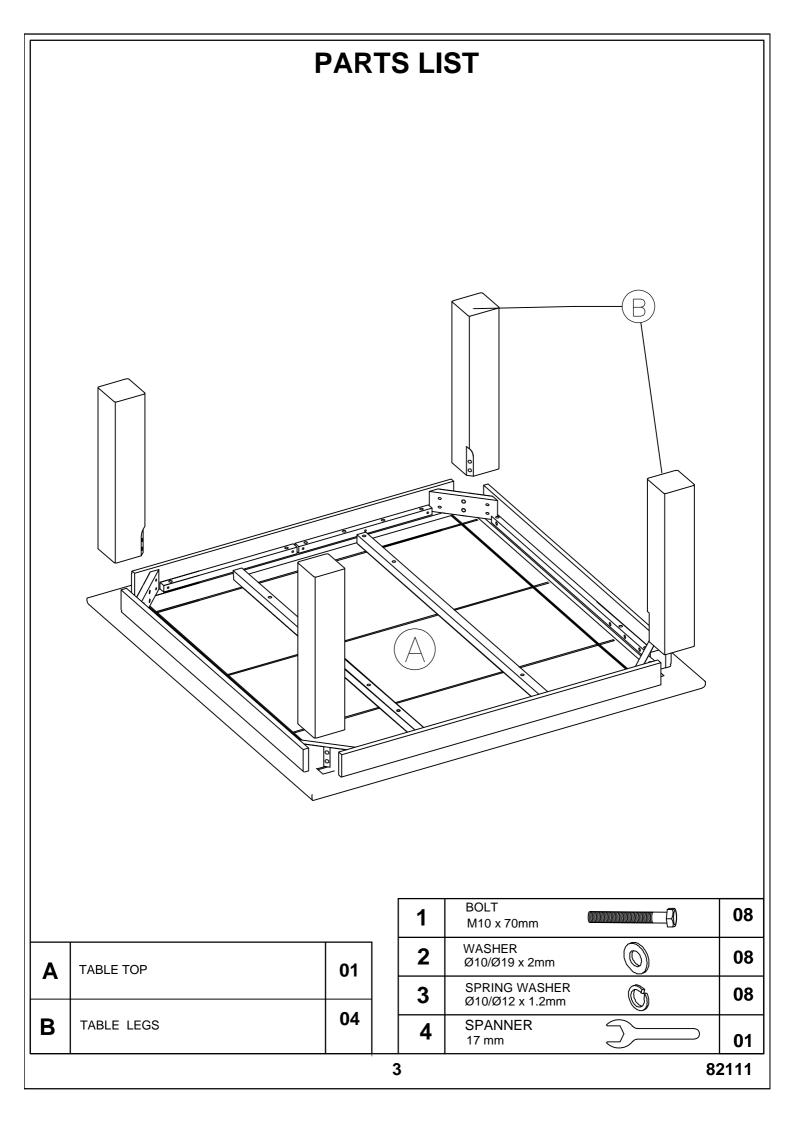
1

PRE-ASSEMBLY PREPARATION

BEFORE YOU START:

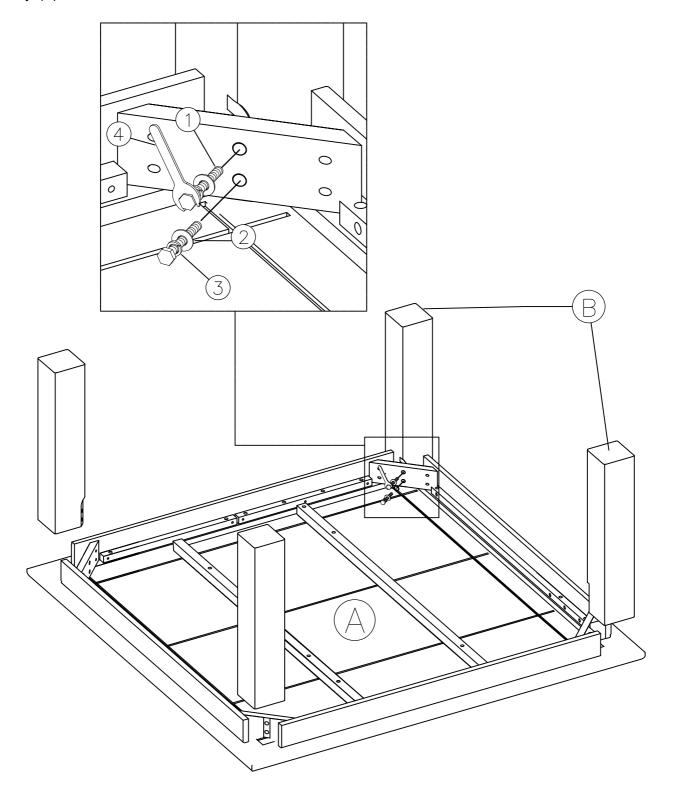
- 1. Choose a clean, level, spacious assembly area. Avoid hard surfaces that may damage the product
- 2. Take care when lifting. Product should be assembled as near as possible to the point of use
- 3. Ensure that you have all required contents for complete assembly
- 4. Always read the assembly instructions carefully before beginning assembly.
- 5. Keep all hardware parts and packaging out of reach of small children.
- 6. Do not over tighten the screws and bolts as this may damage the threads





STEP 1


Attached Table legs(B) to table top (A) with bolts (1) and washers (2)(3) by using Allen key (4).



"NOTE: ALWAYS USE TWO PEOPLE WHEN TURNING THE TABLE OVER"

1	BOLT M10 x 70mm	1	08	3	SPRING WASHER Ø10/Ø12 x 1.2mm	80
2	WASHER Ø10/Ø19 x 2mm		08	4	SPANNER 17mm	01

4



 $\frac{\text{CAUTION:}}{\text{"ALWAYS LIFT YOUR PRODUCT WHEN MOVING/RELOCATING.}}$ DO NOT DRAG. DRAGGING THE PRODUCT CAN CAUSE DAMAGE TO THE LEGS."



Product: WILLOWBROOK 1500 SQUARE DINING

TABLE

Item Code: 82111

Product Care:

As you timber is supplied from sustainable forests there will be natural variations in surface texture and grain like knots, mineral streaks and sap runs that may affect the finish. These differences in character are not defects, but distinctions that make each piece of furniture unique. Our furniture is built to last. Following these steps for basic care should protect your investment for years to come.

- Dust frequently with a clean damp lint-free cloth. This will help remove abrasive build up which can damage a finish over time.
- Do not place hot objects on any furniture surface. Always use a hot plate or placemat. Laminate and lacquer finishes on table tops provide added scratch and heat resistance to our furniture, but they can still be damaged without proper care.
- Avoid exposing your furniture to strong sunlight, heat outlet, open windows or dampness. Prolonged exposure to direct sunlight can fade the finish of your furniture, while extreme temperature and humidity changes can cause cracking or splitting.
- <u>Do not expose your furniture to any liquids</u>. Never allow water to sit on your furniture. Alcohol, nail polish and perfume are also dangerous as they will dissolve the lacquer finish on contact and may require professional repairs.
- Do not allow plastic to come in direct contact with your furniture. Chemicals in the plastic of placemats etc may soften and mark the finish if left in contact with the furniture for a period of time.

6